

Datasheet

RET1000 Smart Room Thermostat

Features



RET1000 Smart Room Thermostats combine sleek modern design with high performing energy saving control. The well-proportioned dial and clear temperature scale makes setting easy, including an easy to set upper and lower temperature limiting feature. All RET1000 thermostats include stylish backlit LED icons providing clear indication of power and output status. As well as standard on/off control the user can select to benefit from Danfoss chronoproportional control. Normally set at installation although easy to change via a DIP switch this micro-processor based control system will deliver increased comfort and improved economy.

When chrono-proportional mode is set, the thermostat introduces a fixed cycle rate on the system and then determines the duration of the On and Off periods within each cycle in proportion to load. The control algorithm used to determine the on/off periods uses a proportional + integral (PI) routine to eliminate offset normally associated with on/off or simple proportional control.

Chrono-proportional control significantly improves comfort and generally improves boiler efficiency by optimising water temperature.


- Selectable Chrono Proportional or On/Off control
- User Set Upper and Lower Temperature Limits
- Output On Indication
- Power Indication

Installer Settings

On/Off Control

Switch Setting Function 1 On/Off 2 Not Active 4 Not Active

Chrono-Proportional Control





Datasheet

RET1000 Smart Room Thermostat

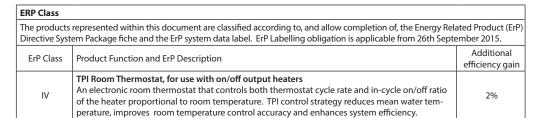
Specifications and Ordering Information

Thermostat Features	RET1000MS	RET1000M	RET1000B
Ordering codes	087N645200	087N645000	087N645100
Product Line	03		
Туре	Dial Thermostat		
Power Supply	230Vac +/-1	230Vac +/-15%, 50/60Hz 2.5 – 3VDC (2xAA batteries	
Output	230Vac	Volt free	
Setting temperature range	5-30 ℃		
Operating temperature range	0-45 °C		
Switch rating	3A at 230Vac		
Switch type	SPDT type 1B		
Battery lifetime	N/A Min. 2 years		
IP Rating	IP20		
On/Off Control	Yes		
Chrono-proportional control	Yes		
Dimensions (mm)	H84 x W84 x D37		

Product Conversion Table

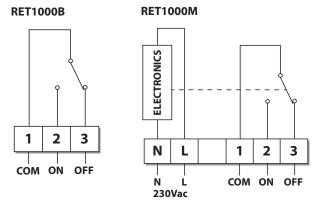
Ne	w Part	Can Replace
RE1	T1000MS	RET230, RET230L
RE1	T1000M	RET230VF, RET230VF2
RE1	Т1000В	New

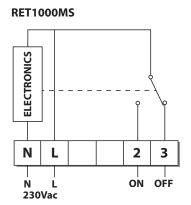
ErP Class





Wiring Details





Danfoss Ltd.

Ampthill Road Bedford MK42 9ER Tel: 01234 364621 Fax: 01234 219705 Email: ukheating@danfoss.com Website: www.heating.danfoss.co.uk

Danfoss can accept no responsibility for possible errors in catalogues, brochures, and other printed material. Danfoss reserves the right to alter its products without notice. This also applies to products already on order provided that such alterations can be made without subsequential changes being necessary in specifications already agreed.

All trademarks in this material are property of the respective companies. Danfoss and the Danfoss logotype are trademarks of Danfoss A/S. All rights reserved.